Financial Policies & Procedures Meeting November 18, 2022





Welcome & Agenda

- Welcome
- Approval of Agenda
- Approval of Minutes
- Updates
 - Department of Early Childhood UPK Updates
 - Legislative School Finance Updates
 - CDE Staffing Updates
 - Federal Stimulus Funding Updates
 - PSFU Training Updates
 - Mill Levy Certification Updates
 - Mid-Year Budget Reminders
 - Office of the State Auditor Updates
 - Financial Reporting Updates
- Other Topics of Interest & Updates from Partners
- Membership Updates
- Upcoming Meetings





Department of Early Childhood UPK Updates Dawn Odean & Michael Cooke







COLORADO Department of Early Childhood

UPK Colorado Updates with FPP

Colorado Department of Early Childhood November 18, 2022

UPK - Overview

• <u>HB22-1295</u>

- Local coordinating organizations
- Application system
- <u>Rules</u>

Universal Preschool Program Definitions

- Part-Time/Slot 10 Hours of Preschool Programming
- Half-Day 15-20 Hours of Preschool Programming
- Full-Day 30-40 Hours of Preschool Programming
- Provider Rate Formula Formula for Setting Per-Child Rates

Universal Preschool Program Eligibility

- Three-year-olds with one qualifying factor * **Part-time (10)**
- Children under three with one qualifying factor in waiver districts (Denver & Canon City) * Part-time (10)
- Children in the year school before they are eligible for kindergarten * Half-day (15)
- Children in the year school before they are eligible for kindergarten with one qualifying factor * **Full-day (30)**

Universal Preschool Program Additional Provisions

- The department, working with local coordinating organizations, shall make every effort to blend and braid preschool programming funds with head start, local funding dollars, and where possible, the colorado child care assistance program (CCCAP), prior to distributing additional preschool programming funds to a child who is in a low income family or who meets at least one qualifying factor in section.
- Participating preschool providers may serve the number of preschool students allowed for by their current child care license.
- For families enrolled in a preschool program for more than the number of hours covered by the part-time per-child rate, or the per child rate for half day, the per-child rate will act as a tuition credit available to all families enrolled in a participating preschool program. This tuition credit will be paid directly to the provider and will be deducted from the total tuition costs for the program.
- Participating providers must agree to guarantee families at least the minimum number of hours defined in this rule for the rate that is provided.

Provider Rate Formula

((PKC*PS*PA) + (PKC*(1-PS))*CL)*LIC*GF*QE*CPI)

THE FORMULA INCLUDES A BASE RATE COST OF HIGH QUALITY PRESCHOOL SERVICES (PKC) WITH SPECIFIC PARAMETERS ADJUSTING FOR PERSONNEL COSTS (PS) AND VARIANCES TO COSTS BY REGION (PA).

FURTHER ADJUSTMENTS ARE APPLIED FOR:

- LOCAL COSTS OF LIVING (CL)
- COMMUNITY'S POVERTY LEVEL (LIc)
- GEOGRAPHICAL FACTORS (GF)
- INCREASED QUALITY OF SERVICES (QE)
- ANNUAL ADJUSTMENT FOR INFLATION (CPI)

Provider Rates by LCO

			2023-2024	
	2023-2024	2023-2024		
	Part-Time			Full-Day Rate
LCO		Rate (15h)		(30h)
Arapahoe County Early Childhood Council		\$5,926.69		
Bright Futures	\$4,916.60	\$6,143.77	\$4,579.72	\$10,723.48
Broomfield Early Childhood Council		\$5,848.75	and the second sec	
Chaffee County Early Childhood Council	\$4,816.14	\$6,018.24	\$4,582.54	\$10,600.78
Cheyenne, Kiowa & Lincoln Counties ECC		\$6,057.62		\$10,581.52
Children First Department of Pueblo Community College/ Pueblo Early Childhood Council	\$5,042.11	\$6,300.61	\$4,573.00	\$10,873.61
Connections4Kids & Moffat County School District	\$5,072.89	\$6,339.07	\$4,716.01	\$11,055.08
Custer County School District & Custer County Kids Council	\$4,735.83	\$5,917.88	\$4,556.45	\$10,474.33
Denver Preschool Program	\$4,883.22	\$6,102.06	\$4,646.87	\$10,748.93
Douglas County Early Childhood Council	\$4,662.16	\$5,825.82	\$4,623.40	\$10,449.21
Eagle County School District & Early Childhood Partners	\$4,735.40	\$5,917.35	\$4,552.54	\$10,469.89
Early Childhood Council for Yuma, Washington and Kit Carson	\$4,779.01	\$5,971.83	\$4,581.37	\$10,553.20
Early Childhood Council of Boulder County	\$4,842.16	\$6,050.75	\$4,665.93	\$10,716.69
Early Childhood Council of Larimer County	\$4,757.44	\$5,944.89	\$4,566.37	\$10,511.26
Early Childhood Council of Logan, Phillips and Sedgwick	\$4,806.31	\$6,005.95	\$4,521.29	\$10,527.24
Early Childhood Council of the San Luis Valley	\$5,060.23	\$6,323.25	\$4,518.27	\$10,841.52
Early Childhood Options & Summit County Government	\$4,895.25	\$6,117.09	\$4,755.81	\$10,872.90
Early Learning Ventures	\$4,792.23	\$5,988.36	\$4,519.69	\$10,508.05
ECHO & Family Center ECC	\$4,885.88	\$6,105.38	\$4,569.17	\$10,674.55
Elbert County Early Childhood Council	\$4,724.82	\$5,904.13	\$4,666.05	\$10,570.18
First Impressions of Routt County	\$4,899.16	\$6,121.98	\$4,742.13	\$10,864.11
Grand Beginnings	\$4,921.04	\$6,149.32	\$4,736.63	\$10,885.94
Gunnison-Hinsdale Early Childhood Council	\$4,856.34	\$6,068.47	\$4,601.21	\$10,669.68
Huerfano-Las Animas Counties Early Childhood Council	\$5,016.18	\$6,268.21	\$4,547.27	\$10,815.48
Joint Initiatives for Youth and Families	\$4,735.40	\$5,917.35	\$4,552.54	\$10,469.89
Mesa County Partnership for Children and Families & Mesa County Dept of Human Services	\$4,759.02	\$5,946.85	\$4,481.87	\$10,428.72
Rocky Mountain ECC & Mountain Valley Development Services	\$4,870.63	\$6,086.33	\$4,734.79	\$10,821.13
San Juan BOCES	\$4,870.04	\$6,085.59	\$4,595.73	\$10,681.32
Teller Park Early Childhood Council	\$4,794.32	\$5,990.97		
Triad Bright Futures		\$5,890.53	and the second se	
United Way of Weld County		\$5,914.25		
Westminster Public Schools on Behalf of a County Collaborative	and the second sec	\$6,017.28	and the second	
	\$4,833.63			

Dawn.Odean@state.co.us M.Michael@state.co.us

Stay connected to UPK Colorado updates through the listserv linked <u>HERE</u>.



Legislative Updates for School Finance



2022-23 School Finance Update



- 2018-19
 - Budget Stabilization Factor = \$672.4M (-\$150M)
 - Average Per Pupil Funding = \$8,137 (+\$475)
 - Total Program = \$7.08B (+\$450M)
- 2019-20
 - Budget Stabilization Factor = \$572.4M (-\$100M)
 - Average Per Pupil Funding = \$8,489 (+\$352)
 - Total Program = \$7.6B (+\$520M)
- 2020-21
 - Budget Stabilization Factor = \$1.052B (+\$480M)
 - Average Per Pupil Funding = \$8,123 (-366M)
 - Total Program = \$7.24B (+/-\$0)
- 2021-22
 - Budget Stabilization Factor = \$503.3M (-\$548.7M)
 - Average Per Pupil Funding = \$9,014 (+\$891)
 - Total Program = \$7.99B (+\$750.8M)
- 2022-23 School Finance Act (HB22-1390)

https://www.cde.state.co.us/cdefinance/fiscalyear2022-23schoolfinancefunding

- Budget Stabilization Factor = \$321.2M (-\$182M)
- Average Per Pupil Funding = \$9,560 (+546)
- Total Program = \$8.42B (+\$430M)



2022-23 School Finance Update Continued

- Per statute, funding is trued-up in Dec/Jan to incorporate actual October count data and local share information
- Legislature makes changes to the funding during the January supplemental process

Special Education Funding Bill (SB22-127)

- Increases funding for SPED students from \$1,250 to \$1,750 and then inflation thereafter beginning with FY 24/25 (\$53.2M)
- Tier B grows to \$4,530 from \$3,392, grows with inflation in FY 25 \$26.8M

Read Act Carryover

- Section 5 of the school finance bill extends by one year the ability for local education providers to carry forward more than 15% of per-pupil intervention money received pursuant to the "Colorado READ Act"
- Local education providers may retain more than fifteen percent of the amount of per-pupil intervention money received in the 2020-21 budget year and the 2021-22 budget years in the 2021-22 and 2022-23 budget years respectively.



• Repeals on July 1, 2023

2022-23 School Finance Coming Attractions

- October count data will be 'locked down' to allow no further changes on December 2nd
- The December funding run will be updated to incorporate the October count data and as much of the county AV and district specific ownership tax information as CDE has available
- Numbers will then need to be tied-out with Legislative Council staff on December 5th or 6th
- Once tied-out, the December run will be posted
- October count submissions will then be reopened for corrections on a district-by-district basis
- All data is then locked down for the year in early January
- The January run follows the tie-out process listed above and is then posted in the second week of January



Governor's Budget Request for 2023-24

- Assumes an 8.3% inflation rate
- Increases statewide average per pupil by \$861
- Buys down the Budget Stabilization Factor by \$35M for a factor of -3%
- Governor's request student counts do not separate out preschool students
- Legislative funding runs will exclude preschool counts
- Invests \$325M from Prop EE in Universal Preschool through the Department of Early Childhood
- Increases Special Education funding by \$29M
- Provides \$1M for Turnaround Grants
- Invests \$8.4M for School Safety
- Provides \$7M to CSI for Mill Levy Override Match



Healthy Meals for All may greatly increase meal participation Districts will need to plan how to accommodate those changes Areas to consider:

- Adequate meal times
 - Length of meal time
 - Number of lunch periods
- Staffing
- Upgraded equipment



Opting into the Healthy School Meals for All program includes:

- Notifying CDE's School Nutrition Unit of participation during next year's application renewal.
- Participating in the Community Eligibility Provision and implementing School Breakfast and National School Lunch programs at all qualifying CEP schools.
- Providing free meals to all students enrolled in all school sites that participate in the School Breakfast or National School Lunch.



Pending approval for the direct cert-Medicaid pilot, in School Year 2024-25, SFAs may also choose to receive funding for front-line kitchen staff wage increases or stipends and incentives to purchase local food.

A webinar on Healthy School Meals for All + Community Eligibility Provision was held on November 17

• Recording available at: [ADD LINK]

Rulemaking for Healthy Meals for All is anticipated

- Notice of Rulemaking in January 2023
- Rulemaking Hearing in March 2023

Additional technical support and guidance will be forthcoming



New At-Risk Measure

Identified Student Percentage (ISP)

+

Neighborhood Socioeconomic Status (SES) Indicator

Follow our work here:

https://www.cde.state.co.us/cdefinance/atriskmeasureforschoolfinanceworkinggroup



Identified Student Percentage

- ISP = Directly Certified Students + Categorically Eligible Students
 - Directly Certified Students: Students who are administratively linked to their household's participation in SNAP or TANF (typically, 130% FPL or less), or Migrant Education Program.
 - Categorically Eligible Students: Students who experience homelessness (lack a fixed, regular, or adequate nighttime residence), participate in the Head Start program, or are determined to be a runaway, in foster care, or a migrant student.
- Eligible children may also be certified for free meals through their household's participation in Medicaid/CHIP+
- This means that submission of a FRPL form will no longer make a student eligible for at-risk





Progress toward consensus:

- Index Components: Same residence, BA or higher, median HH income, child living with non-biological parents, living in more crowded conditions, income to rent/mortgage, non-English language at home
- Use of Quintiles for SES
- Weight Among Quintiles: Equal (1, 0.8, 0.6, 0.4, 0.2)
- At-Risk Measure Weighting: 75% ISP and 25% neighborhood SES
- Count Equalization: Equal to at least the total number of students identified as eligible for FRPL in 2022-23.
- Recommend Hold Harmless: Consist of a floor of funding based on 2022-2023 allocation



Modeling:

	At-Risk Count	Multiplication Factor	Total At-Risk Formula Funding	Delta from June 2022	Hold Harmless	Net New Investment to Implement	Percentage Increase
June 2022	327,175	5 N/A	\$406,344,211	N/A	N/A	N/A	N/A
Model A	234,324	N/A	\$270,857,342	2 -\$135,486,869	-\$140,617,230	\$5,130,361	1%
Model A Weighted	323,189	1.83	\$391,630,351	-\$14,713,860	-\$51,837,763	\$37,123,903	14%
Model B	261,129) N/A	\$298,318,720	-\$108,025,490	-\$120,671,356	\$12,645,866	3%
Model B Weighted	323,269) 1.58	\$380,908,546	-\$25,435,665	-\$61,565,900	\$36,130,235	12%



Interim Committee on School Finance

- Committee met on Tuesday, 11/15 to request bill drafts
- Committee approved two bill drafts:
 - School finance formula updates / rewrite (McCluskie): requested a bill draft that reconsiders many elements of the school finance formula, including considerations of at-risk funding, declining enrollment, cost of living, and rural/remote/sparse school district locales.
 - **Redefine Tier B SPED funding** (Zenzinger): requested a bill draft concerning Tier B funding as a follow up to last year's SPED funding bill (SB22-127)





CDE Staffing Updates



School Nutrition Point of Contact

- Your School Nutrition point of contact is your go-to resource for program questions, technical assistance and support
- Find your point of contact on the 'Contact Us' webpage
- Or in the Colorado Nutrition Portal

				Packe	t Assigned	To: Alicia Grov
Form Nam	e					
V Sponsor Ap	plication		Origi	nal Approved		
V Meal Patter	Meal Pattern Compliance Dashboard			Approved		
Checklist Su	ummary (1)					
Application	Packet Notes					
Attachment	List					
NDL Applica	NDL Application Packet Dashboard (1)			Complete		
Approved	Pending	Return for Correction	Denied	Withdrawn/ Closed	Error	Total Applications
17	0	0	0	0	0	17
0	0	0	0	0	0	0
	 Sponsor Ap Meal Pattern Checklist St Application Attachment NDL Applicat Approved 17 	 Checklist Summary (1) Application Packet Notes Attachment List NDL Application Packet D Approved Pending 17 0 	 Sponsor Application Meal Pattern Compliance Dashboard Checklist Summary (1) Application Packet Notes Attachment List NDL Application Packet Dashboard (1) Approved Pending Return for Correction 17 0 0 	Form Name Vers Sponsor Application Origi Meal Pattern Compliance Dashboard Checklist Summary (1) Application Packet Notes Attachment List NDL Application Packet Dashboard (1) Approved Pending Return for Correction 17 0 0	Latest VersionStatus✓ Sponsor ApplicationOriginalApproved✓ Meal Pattern Compliance DashboardApproved✓ Checklist Summary (1) Application Packet NotesAttachment List NDL Application Packet Dashboard (1)CompleteApprovedPendingReturn for CorrectionDenied170000	Form Name Latest Version Status Sponsor Application Original Approved Meal Pattern Compliance Dashboard Approved Meal Pattern Compliance Dashboard Approved Checklist Summary (1) Application Packet Notes Attachment List Complete NDL Application Packet Dashboard (1) Complete Approved Pending Return for Correction Denied Withdrawn/ Closed 17 0 0 0 0 0







Federal Stimulus Funds Updates





Stimulus Funds Updates



- Notification letters for monitoring for FY23:
 - These notifications were emailed the week of 9/5/2022
 - To view the schedule for FY23: Monitoring Schedule
 - Introductory Monitoring Training provided 10/13/2022
 - Recording Here: LINK
 - Additional Recorded Trainings: LINK
- Final Date for RFFs for ALL ESSER I FUNDS WAS 11/15/2022
 - Make sure you reviewed and cleared any receivables for your ESSER I funds!
- Monitoring trends appearing consistently in FY22 final reports:
 - Awardees failing to update internal procedures to address emergency funding, or failing to have any internal procedures at all around internal controls, federal funds, time and effort, etc.
 - Guide to assist in creating/updating internal procedures can be found here:
 - Policies & Procedures Guidance
 - Not spending according to ESSER budget and/or not completing a PAR representing changes.



GFMU will be providing a Closeout Certification form in the next week or so. This closeout document will be required to be completed and returned for all ESSER I awards received.

It will include:

- Equipment Inventory Instructions
- Final Fiscal Reporting Requirements
- Record Retention Requirements

Due Date: 12/15/2022

BruMan Training Coming on:

• Disposal and/or Disposition Requirements and Additional Instructions

Submission Link: Closeout Submission

Questions: Jennifer Austin, austin_j@cde.state.co.us





ESSER Reporting Update





The U.S. Department of Education (USDE) has been authorized by Congress to collect data from all ESSER I, II, and III (and other ESSER award) grantees, including but not limited to the uses and impact of funds.

CDE is able to use the ESSER I, II, and III applications to provide the vast majority of the requested data (809 data elements total) on behalf of our LEAs for 22-23, with the exception of the following data points:

- How students with poor attendance or participation have been re-engaged;
- How school level allocations were determined; and
- LEA and school-level participation in specific academic ESSER-funded activities (<u>question 4.b1 on the reporting form</u>, or page 37), such as summer and afterschool programs.

All other data elements required for the 2022-2023 school year and beyond can be reported based on the online applications.

CDE has previously sent out surveys on the first two data elements. The surveys will continue to be sent out yearly to collect data. A new data collection instrument will be sent out for the third data point.



Required data element:

"How did this LEA use ESSER (ESSER I, ESSER II and/or ARP ESSER III) funds to support learning recovery or acceleration for student groups who were disproportionately impacted by the COVID-19 pandemic?

- 1. Evidence-based summer learning or summer enrichment programs
- 2. Evidence-based afterschool programs
- 3. Extended instructional time (including extended school day, week, or year)
- 4. Evidence-based high dosage tutoring
- 5. Early childhood education program expansion or enhancement
- 6. Full-service community schools
- 7. Purchasing educational technology"

In order for CDE to be able to provide this required information for all grants, LEAs will be asked to provide the number of students who were eligible for each of these activities and the number of eligible students that actually participated in each of the activities.

- This reporting is required annually beginning with FY 2022-2023.
- Dates included: July 1 June 30.



U.S. Department of Education Reporting Template

	2. Evidence-	Is this program available to all students? Y/N							
	based	If no, indicate the number of students this program serves at full capacity:							
	afterschool								
	programs	Total <i>unique</i> headcount of students that participated in this activity:							
		Indicate the number of eligible students within each of		ups, and the number of					
		eligible students from that student group that <i>participa</i>	eligible students from that student group that <i>participated</i> in this activity:						
		Elizible refers to students within the student group who							
		Eligible refers to students within the student group who meet eligibility criteria for participation, such as belonging to the appropriate grade for the activity.							
		beionging to the appropriate grade for the activity.							
		Student Group	# Enrolled eligible	# Eligible students in					
			Students at LEA in	subgroup participating					
		(Note, the total unique headcount does not need to	subgroup						
		equal the sum of rows a – n, as a student may be							
		counted in multiple rows.)							
		a. Students with one or more disabilities							
		b. Low-income students							
		c. English language learners							
		d. Students in foster care							
		e. Migratory students							
		f. Students experiencing homelessness							
		g. American Indian or Alaska Native							
		h. Asian							
		i. Black or African American							
		j. Hispanic/Latino							
		k. Native Hawaiian or Other Pacific Islander							
		I. White							
		m. Two or more races							
		n. Other student subpopulation (Please specify):							

Similar tables repeated for most of the programs/interventions:

- Summer learning or summer enrichment programs
- 2. Afterschool programs
- 3. Extended instructional time
- 4. High dosage tutoring
- 7. Purchasing educational technology



U.S. Department of Education Reporting Template - Early Childhood

Early childhood education program expansion or enhancement	Did this LEA expand or enhance its early childhood program? Mark Y/N to each below. a. Expand Y/N b. Enhance Y/N						
	<skip "expand"="Y," if="" logic:="" then:=""> How many additional students or slots were funded with ESS or ARP ESSER in the most recent school year? Please include students or slots that were fully a</skip>						
		clude students or slots that were fully and partially					
	funded with ESSER I, ESSER II, or ARP ESSER funds.						
	Total <i>unique</i> headcount of students enrolled in an early childhood education program within the LEA:						
	Indicate the number of students from each student group enrolled in an early childhood education						
	within the LEA below.						
	Student Group	# Enrolled Students					
	(Note, the total unique headcount does not need to						
	equal the sum of rows $a - n$, as a student may be						
	counted in multiple rows.)						
	a. Students with one or more disabilities						
	b. Low-income students						
	 English language language 						



6. Full-Service Community	How many new or additional full-service community schools were launched using these funds in this LEA?
Schools	How many current full-service community schools received additional services and/or support using these funds?
	What is the total enrollment in full-service community schools supported with ESSER funds within this LEA?



Template Development



- CDE originally developed a Google form and accompanying Excel spreadsheet, which mirrored the U.S. Department of Education's reporting template, requiring aggregate counts to be reported across all methods/interventions and across all student groups.
 - In this format, LEAs would report the count of students from each of the disaggregated groups listed by USDE who were eligible and the count of students who participated.
 - Example, X English learners were eligible for summer school and Y number participated.
- Based on feedback from the ESEA Committee of Practitioners (CoP) and Education Data Advisory Committee (EDAC), a template was created to collect student level data.
 - <u>Advantage noted by EDAC</u>: if LEAs provide the SASIDs of all eligible students and which ones participated in each program, then CDE could add the demographics data already reported to CDE and aggregate the numbers for each student group listed in the USDE reporting template. EDAC members indicated this would minimize the work for LEAs.





Original: <u>School/LEA level data collection template</u>

Revised: student-level data collection template



Release Plan

- CDE will continue to use ESSER applications for all other ESSER reporting, with the exception of the data elements not available in the applications:
 - How students with poor attendance or participation have been re-engaged;
 - How school level allocations were determined; and
 - LEA and school-level participation in specific academic ESSER-funded activities and programs.
- We are working with EDAC to finalize the template that would be least burdensome for LEAs.
- As soon as the template is finalized, it will be made available to all ESSER grantees.
- Trainings will be provided through Office Hours, including inclusion/exclusion rules, definitions, and specifications for reporting.
- Collection will be due annually at the end of school year (~ April or May) beginning in April or May of 2023.



Contacts

- <u>Nazanin (Nazie) Mohajeri-Nelson</u>, Ph.D., Executive Director of the Federal Programs & Supports Unit (FPSU), (720) 626-3895
- <u>Tina Negley</u>, Supervisor of the FPSU Program Effectiveness Office, (720) 766-2793
- <u>Mackenzie Owens</u>, ESSER Monitoring & Reporting Specialist; (720) 601-7112





PSFU Training Updates



CDE Staff Dedicated to Building Capacity among Business Officials

Glenn Gustafson, CPA

Former CFO, District 11 Gustafson g@cde.state.co.us

719 650 1960

Mark Rydberg

Former CFO, Steamboat Springs, Summit, Moffat County Re-1

rydberg_m@cde.state.co.us

720 402 6658

Join ListServ by emailing: <u>Richardson_m@cde.state.co.us</u>



2022-23 Draft Training Plan

Month	Community Offerings (101)	Network Offerings (201)	BOCES/District Training
August 2022	Financial Transparency Website Overview 8/22/22	Audit Preparation Part I 8/18/22 & Part II 8/25/22	
September 2022	FPP Meeting 9/22/22 School Finance 101 9/12/22 , Parts I & II 9/19/22 Flow-Through Accounting & Internal Service Funds 9/26/22	Bank Reconciliations 9/29/22	Santa Fe Trail BOCES 9/28/22
October 2022	Finance December Data Pipeline 10/10/22	Single Audit Preparation 10/20/22 Budget Planning Part I: Guiding Principles 10/27/22	Centennial BOCES 10/20/22
November 2022	FPP Meeting 11/18/22	Bonds & Bond Levies 11/7/22 Certifying Your Mills 11/17/22	Colorado River BOCES 11/3/22
December 2022 42		Certifying Your Mills (repeat) 12/1/22	Pikes Peak BOCES 12/8/22

2022-23 Draft Training Plan

Month	Community Offerings (101)	Network Offerings (201)	BOCES/District Training
January 2023		Understanding Fund Balance 1-19-23 Quarterly Financials Template 1-26-23	None
February 2023	FPP Meeting 2/23/23	Using the CDE Budget Template 2-9-23 Budget Preparation Part II: Analyzing Variance 2-16-23	San Juan 2/2/2023
March 2023		Budget Preparation Part III: Forecasting & Budgeting Bank Reconciliations 3-9-23	East Central 3/2/2023
April 2023	FPP Meeting 4/28/23		South Central 4/13/22
June 2023	FPP Meeting 6/22/23		TBD

Financial Templates

- School Finance Templates
 - Budget
 - <u>https://www.cde.state.co.us/cdefinance/sft_budget</u>
 - Mill Levy/Property Tax Calculation Model
 - <u>https://www.cde.state.co.us/cdefinance/millevy_forms</u>
 - Bank Reconciliation
 - <u>https://www.cde.state.co.us/cdefinance/sft_bankrec</u>
 - Bank Reconciliation Full Year
 - <u>https://www.cde.state.co.us/cdefinance/sft_bankrecyr</u>
 - Quarterly Financial Statements
 - https://www.cde.state.co.us/cdefinance/sft_qtrlyfs





Mill Levy Certification Update



Why a change?

- The current process for submitting Assessed Valuation and mill levy certification information is manual
 - Email, mail or even fax! Yes, fax!
 - Over 300 emails received last cycle
- Many entities (counties or districts) have to submit information multiple times
- Submissions happen in a very compressed timeline
- The process is difficult and complex to manage and track, leading to the potential for errors

We are changing the process (<u>not the data required, simply</u> <u>the submission process</u>) starting this November-December.



Mill Levy Certification Proposed Process Changes https://www.cde.state.co.us/cdefine vy forns

- Submission will be via SmartSheets
- Traditional CDE Mill Levy Calculation form
 NEW this year. Mill Levy Calculation form with Calculation worksheeť.
 - Both **excel** files have similar fields as previous years, slightly reorganized.
 - 1st column will be last year's submitted data. *Check for* Accuracy.
 - 2nd column will be August's reported Certification of Valuation, HB20-1418, Estimated Full Funding levy, & Projected Gross Funding from State(before BSF) - No other *mills will be provided, unlike the past.*3rd column will be the Column each district
 - completes/finalizes based on Final December Certification of Valuation from each County Assessor.
 - 4th column calculates the Dollars to Certify from Column 3's mills.



Mill Levy Certification Proposed Process Changes

- Final Submission
 - Districts will be required to upload each County's Certification of Valuation. - NEW this year!
 - No longer emailing, mailing, or faxing documents to CDE.
 - Districts may upload district's calculation worksheet as back up when submitting the Smartsheet.
 - Template tested with volunteer pilot group in October.
 - Trainings provided in 11/17 and 12/1.
 - Link to Smartsheet <u>https://app.smartsheet.com/b/form/7c556e3131d6431</u> <u>4a46bf0194c70ec4b</u>



Mill Levy Certification Submittal Process

SmartSheets

- Not as Smart as one would like
 - \$ values DO NOT format with commas
 - You can copy and paste from excel
 - Calculation functions, adding & subtracting, are **NOT** supported
 - Mills can be entered with decimal Point
 - Enter info in each field, even if Zero.
 - Upload Required County Certificate of Valuation

 - Upload Optional Worksheet
 Highly recommended to select "Send me a copy of my Résponses
 - Hit Submit & Move on to Revising the FY23 Budget by 1/31/23.



Personal Property Exemption



House Bill 21-1312

- Set a temporary business Personal Property exemption of the first \$50,000 for tax years 2021 & 2022
- It should be listed, likely at the bottom, on your August & the upcoming December Certification of Valuation.
 - It lists the Assessed Valuation in total, to be split amongst the taxing entities. Applying your mills that certify in December to that value, will give you an idea of the \$ amount you'll receive in April.
- Coding. It is inherently the same as the Senior/Veteran exemption that you receive in April or May.
 - You can code to 1190 or 1110. The tricky part is that some treasurers list it separately and some don't.
 - If you saw it on your 2022 April or May distribution sheet, you'll
 probably see it again. Book to 1190, to not skew your Audit entry of
 Collected vs Certified





Mid-Year Budget Reminders





Mid-Year Budget Reminder

- The Mid-Year Budget is a great opportunity to revise your adopted budget for known items:
 - Total Program Funding (TPF)
 - Final Per-Pupil Revenue (PPR)
 - Final Certified Pupil Count
 - Total Program Components
 - Prop Taxes vs State Equalization
 - Fund Balance
 - Audited Fund Balance amounts
 - Staffing & Compensation
 - Any changes in FTE?
 - Were there late changes to compensation that didn't make the Adopted Budget?



Mid-Year Budget Reminder

- Don't forget that this is an opportunity to realign the resourcing of your mission/vision!
 - Do you have extra or not-enough TPF?
 - Do you have extra or not-enough fund balance?





Office of the State Auditor Updates



FPP Meeting OSA Update November 18, 2022

Crystal Dorsey, CPA Local Government Audit Manager



OFFICE OF THE STATE AUDITOR

COLORADO

Discussion Today

•School district fiscal health

•Reminder of extension process

•Fiscal Year 2022 audit and financial statement reminders





What About School District Fiscal Health Analysis?

School District Fiscal Health

COLORADO OFFICE OF THE STATE AUDITOR

Colorado Department of Education

Colorado School Districts Fiscal Health Analysis Fiscal Years 2019-2021

Informational Report September 2022 2202S



School District Fiscal Health Analysis

- September 28, 2022Legislative Audit Committee
- •178 School Districts

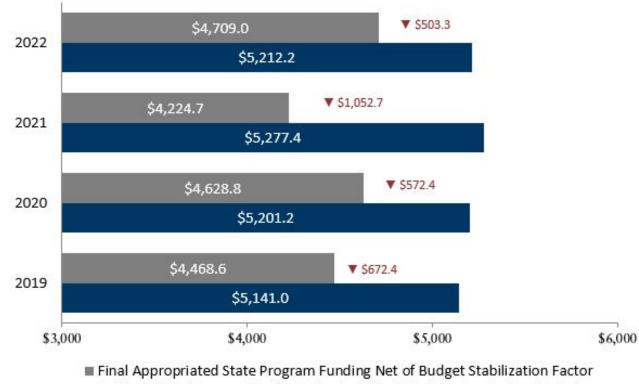
•Reviewed trends over Fiscal Years ended 2019, 2020, 2021



School District Fiscal Health Analysis

Exhibit 1.2

Fiscal Health Analysis State Funding for School District Programs for the Fiscal Years Ended June 30, 2019, 2020, 2021 and 2022¹ (Dollars in Millions)



Original State Program Funding Prior to Budget Stabilization Factor Reduction

Budget Stabilization Factor Reduction



School District Fiscal Health Ratios

- Asset Sufficiency
 - General Fund Assets / Liabilities
- Debt Burden
 - Revenue paying debt / debt payments
- Operating Reserve
 - GF fund balance / GF expenditures
- Operating Margin
 - GF revenues-expenditures / GF fund balance
- Deficit Fund Balance
 - Total deficit fund balance(s) fund balance of the general fund (if positive)/Total revenues in deficit fund balance(s)
- Change in Fund Balance
 - Current year GF fund balance-prior year / GF prior year fund balance



School District Fiscal Health Analysis

- 17 school districts with one or more missed benchmarks
 - -11 districts with one
 - -6 districts with two
 - Arriba-Flagler C-20 (Kit Carson)
 - Brush RE-2(J) (Morgan)
 - Buffalo RE-4J (Logan
 - Miami/Yoder 60 JT (El Paso)
 - School District 27J (Adams/Broomfield/Weld)
 - West Grand (Grand)

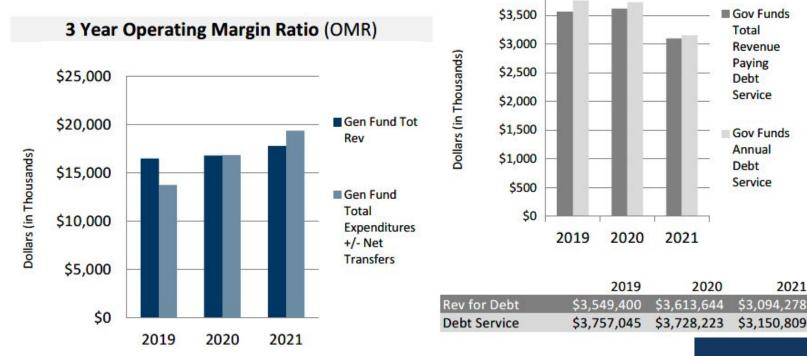


School District Fiscal Health Analysis

- •Missed benchmarks do not always mean there is a problem
 - Capital improvements
 - Maintenance and upgrades to school buildings
 - Matching grant fund requirements
 - Investments in technology
- •However: the more missed benchmarks, the greater the risk
 - Identify potential problems early



Brush School District (Morgan County)



	2019	2020	2021
Revenue	\$16,489,008	\$16,803,041	\$17,756,176
Expenditures	\$13,759,204	\$16,833,337	\$19,362,514

3 Year Debt Burden Ratio (DBR)

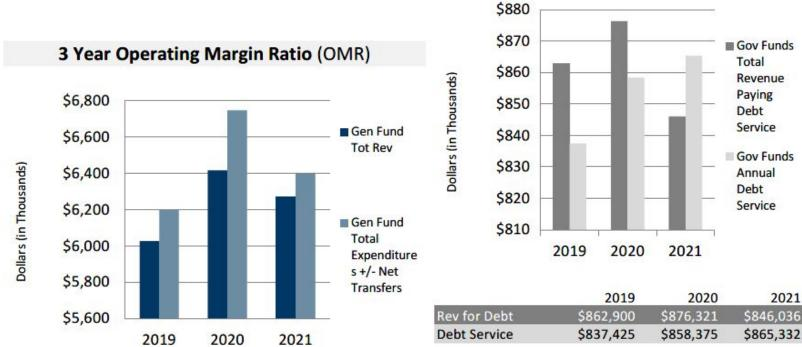
\$4,000



64

2021

West Grand School District (Grand County)



en.	2019	2020	2021
Revenue	\$6,025,489	\$6,414,423	\$6,270,854
Expenditures	\$6,195,760	\$6,745,435	\$6,397,174

3 Year Debt Burden Ratio (DBR)



2021

65







Watch & Listen

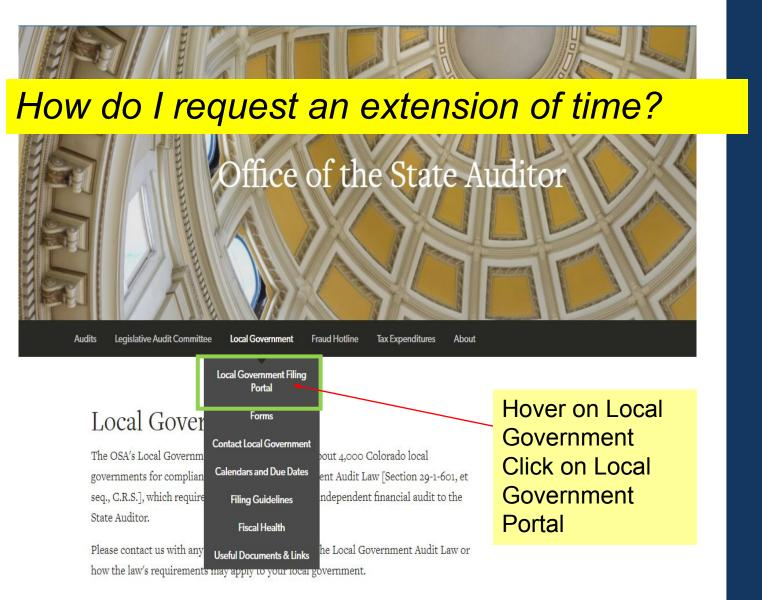


Find a Bill



Explore the Budget









Visit & Learn | Find My Legislator | Watch & Listen

PUBLICATIONS

Apply

AGENCIES

SESSION SCHEDULE BILLS LAWS LEGISLATORS COMMITTEES INITIATIVES BUDGET AUDITS

Office of the State Auditor Local Government Audit Division

Welcome to the Office of the State Auditor's Local Government Portal

On this website, you can submit your local government's audited financial statements, applications for exemption from audit, inactive notices, or request an extension of time to file

an audit with the Office of the State Auditor. You may submission history and view processed audits and ex can also view the history of your own local governme

Request an Extension

For the application form to request an extension of time to file an audit: Year End June 30, 2022.

Download Extension Application Form

Local Government Portal
Register
Sign In
Create New Submission

Local Governments

Scroll to the bottom of the

for an extension form

portal page to find the request

For the application form to request an extension of time to file an audit: Year End December 31, 2022.

Download Extension Application Form



Audit Law Consequences

If audit not received by the deadline:

- •County treasurer hold all taxes collected on behalf of the local government
- •Cause an audit

Who pays for the audit?

- Paid by the local government
- •Duty of the governing body





What changes are applicable for Fiscal Year 2022 audits?

Independent Auditor's Report Changes are Required! SAS 134-140

Independent Auditor's Report

[Appropriate Addressee]

Report on the Financial Statements

Opinions

Basis for Opinions

Responsibilities of Management for the Financial Statements

Auditor's Responsibilities for the Audit of the Financial Statements

Required Supplementary Information

Other Information

Report on Other Legal and Regulatory Requirements

[Signature of the auditor's firm] [City and state where the auditor's report is issued] [Date of the auditor's report] Effective: Starting 12/31/2021 and 6/30/2022

standards



New wording about going concern

The Opinion Paragraph is first!

New wording about auditor

independence and ethical

OFFICE OF THE STATE AUDITOR

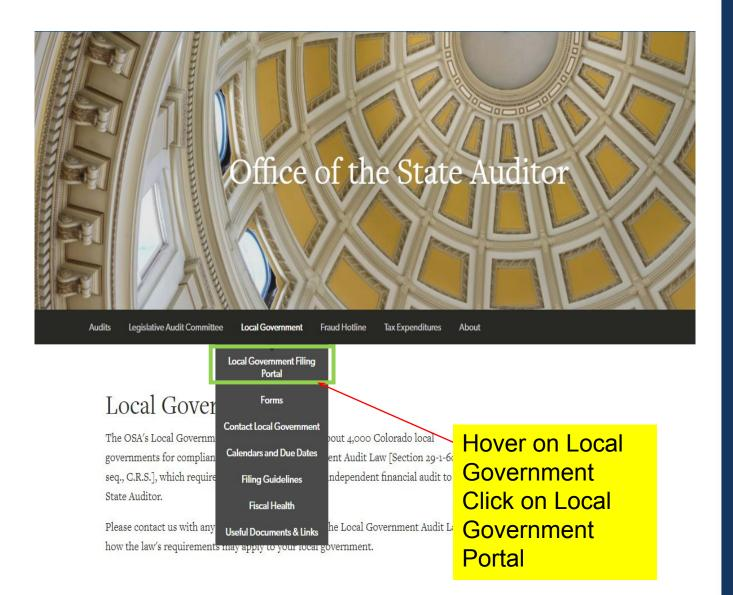
OLORADO

Financial Statement tips

•GASB 87 Leases

- •No more "operating" leases
- •"Capital" leases outdated terminology
- •Right to use assets disclosed separately by major asset class with related amortization
- •PERA \$225 million direct distribution is back for FY2022
 - •Accounting for nonemployer contributing entity similar to FY2020







	First Reg Coloi	ular Sess ado (Gener	d General Assem al Assemt	oly		Visit & Learn Find My Legislator Watch & Listo				
SESSION SC	HEDULE	BILLS	LAWS	LEGISLATORS	COMMITTEES	INITIATIVES	BUDGET	AUDITS	PUBLICATIONS	AGENCIES	

Office of the State Auditor Local Government Audit Division

Welcome to the Office of the State Auditor's Local Government Portal

On this website, you can submit your local government's audited financial statements, applications for exemption from audit, inactive notices, or request an extension of time to file an audit with the Office of the State Auditor. You may also search for a local government's submission history and view processed audits and exemptions. If you create an account you can also view the history of your own local government submissions.

Create an Account

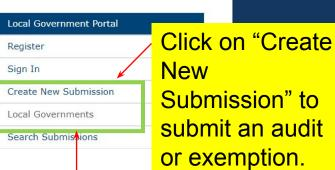
You can also create an account to track all submission history. Your account shows what you submitted and when you submitted it. An account is not required to submit an audited financial statement, an extension of time to file, applications for exemption from audit, or an inactive notice. Click <u>here</u> or on Register on the menu to the right to create an account.

Sign In

After you have created an account, you can click <u>here</u> to sign into your account or by clicking on the Sign In link in the menu to the right.

Submissions

Click <u>here</u> to submit audited financial statements, applications for exemption from audit, inactive notices, or request an extension of time to file an audit. Or, click on Create New Submissions in the menu to the right.



Click on Local Government to search for any local government



Second Regular Session 73rd General Assembly Colorado General Assembly SESSION SCHEDULE BILLS LAWS LEGISLATORS COMMITTEES INITIATIVE	Visit & Learn Find My Legislator Watch & Listen Apply BUDGET AUDITS PUBLICATIONS AGENCIES
Office of the State Auditor Local Government Audit Division	Local Government Portal
	Register
Create New Submission	Sign In
* Submission Type	Create New Submission
Select a Submission type	Local Governments
Submitter's Name	Search Submissions
Suomitter s rvame	Search Submissions
• Submission Year	
Select Submission Year	
Local Government	Select entity name
Select Entity • Component units should be uploaded under the primary government's name.	Charter schools under
Are you a robot?	the appeal district name
I'm not a robot	the school district name
File Attachments	
Choose File No file chosen	
Add an additional file	



QUESTIONS?

Thank you!!!



Colorado Office of the State Auditor 1525 Sherman Street, 7th Floor, Denver, Colorado 80203 303.869.3000

http://www.colorado.gov/auditor/



OSA Local Government: osa.lg@state.co.us

Crystal Dorsey: crystal.dorsey@state.co.us (303) 869-3002

Effective December 1, 2022: All OSA email addresses will change to: ...@coleg.gov



OFFICE OF THE STATE AUDITOR



Financial Reporting Updates



Collection Updates CDE - 40

FY2021-22 CDE-40

- October 31st: High Level Reviews Complete
 - 2 Districts Opt Out of Submission (1%)
 - 166 High Level Reviews Complete (93%)
 - 164 updates to certain data lines (92%)
 - 2 no changes to submission (1%)
 - 11 Partial Review Completed (6%) Comparisons to prior year submissions
 - 6 updates to certain data lines (3.3%)
 - 5 no changes to submission (2.7%)
- November 15th: First Transportation Payment

Transportation Payment Worksheets are Available here

http://www2.cde.state.co.us/scripts/fin_disttran_submit22.asp



Due December 31st, 2022 to CDE and OSA

• FY 2021-22 Financial Audits with Single Audit if required

Due December 31st, 2022 to CDE

- Completion of Finance December submission
- Assurances for Financial Accreditation
- Reconciliation Reports

A District may request an extension through March 1st, 2023 with the Office of the State Auditor.

- Request an Extension Form : <u>https://apps.leg.co.gov/osa/lg</u>
- CDE honors the extension; send CDE a copy of the approved extension request: schoolfinance@cde.state.co.us



Financial Audits and ESSER

- National guidance to SEAs is to ensure auditors are aware of ESSER requirements
 - Use of ESSER funds have additional flexibilities compared to standard federal funds (e.g. construction, Davis-Bacon Act)
 - USDE guidance has been vague/inconsistent in some areas
- Colorado has a well established audit community, therefore, additional outreach may not be required
- However, if questions regarding ESSER allowability come up during the audit, please let us know - CDE can provide clarification on what has been approved by CDE





For FY2022-23 there are no changes for CPP

- Fund 19: Colorado Preschool Program (optional fund)
- Grant Code 3141: Colorado Preschool Program
- Reserve Account Code 6724: Colorado Preschool Program (CPP) Reserve.
 - If 3141 Expenditures are less than 3141 Allocation

These account codes will remain open into FY2023-24 going forward.

- District may be spending down unspent reserve funds.
- Please coordinate with your Regional CPP Specialist to develop a reserve spend-down plan.

http://www.cde.state.co.us/cpp/contact



UPK Account Codes For Districts that are also LCOs



- Revenue Source Code 3010
- Grant Code 3897: Department of Early Childhood (DEC) Office Funding
- LCO may want to use an SRE code to distinguish LCO revenue from the District Preschool per student revenue.

Request for approval to add

 Expense Program Code 3340: Local Coordinating Organizations: Activities provided by Local Coordinating Organizations to include responsibilities for coordinating Universal Preschool. (Communication, Support, Administrative costs). Use the normal object codes.

Data Pipeline business rules have not been established; waiting for DEC guidance.

Please contact Mark Rydberg if the LCO is planning on being the Fiscal Agent, our recommendation is that the District have DEC be the Fiscal agent.





- Revenue Source Code 3010
- Grant Code 3897: Department of Early Childhood (DEC) Office Funding.
- Program Code 0040: General Preschool Education
- Use the normal object codes

Data Pipeline business rules have not been established; waiting for DEC guidance.

Fund 19 usage is also being reviewed because the statute specifically has it labled the Colorado Preschool Program, which ends 06/30/2023, waiting for guidance.



Chart of Accounts and Financial Transparency Subcommittee Meetings

Meeting One: Committee Overview Goals, keeping in mind Financial Transparency implications. November 10th 10:30am

Meeting Two: District, Administration Unit, School and Grant Codes. December 7th 8:30am

Meeting Three: Fund and Location codes. January 10th 9:00am

Meeting Four: SRE and Program Instructional Codes 0010 - 2099 Meeting Five: SRE and Program Support Codes 2100 - 9999 Meeting Six: Object Codes Meeting Seven: Job Codes Meeting Eight: Financial Transparency - Changes/Enhancements Meeting Nine: If Needed Meeting Ten: Wrap-up



Chart of Accounts and Financial Transparency Subcommittee Members

District Members

*Voting Members Aaron Thompson, Finance Coordinator, Pueblo 70 *Ashley Zhang, Accounting Supervisor, Mesa 51 Kirk Youngman, Manager-Enterprise Systems, St Vrain *Lana Niehans, Director of Budget and Finance, Pueblo 60 *Meghan Deutsch, Accounting Manager, Adams 12

Colorado Department of Education

Dawna Gudka, Data Specialist, IMS Data Service Peter Hoffman, Data Specialist, IMS Data Service Sondra Vela, Grants Fiscal Analyst, Grants Fiscal Lindsey Heitman, Principal Consultant, IMS Data Service

Colorado Department of Education - School Finance

Gene Fornecker, School Finance Senior Analyst Glenn Gustafson, School Finance Program Manager Kelly Wiedemer, Fiscal Data Analyst Yolanda Lucero, Fiscal Data Coordinator



Chart of Accounts and Financial Transparency Topics for Consideration

We created a form to share topics that business official would like the sub-committee to address.

The form can be accessed here:

Topics or Ideas Request - COA & FT Sub-committee





Other Updates from Partners





Membership Update





Membership Update

Existing Vacancies

- Vacancy for Term Ending August 2023
- Vacancy for Term Ending August 2024
- John Wall leaving Moffat County August 2024

Charter School Liaison - Term Ending August 2023

- Jack Bay no longer with Chavez-Huerta Prep Academy
- Calling for any interest in any vacancies
 - To be considered:
 - David Mallett Business Operations Director Prospect Ridge Academy



FPP Meeting Dates 2022-2023



- Thursday, February 23, 2023
- Friday, April 28, 2023
- Thursday, June 22, 2023

Member Facilitation Sign Up







Questions? Happy Thanksgiving!

